

LBS-WHT-45953BIUF

SPECIFICATION DATA SHEET

- 1	PR	OL	วเม	CT	DFT	ΊΙΑ΄	S

FRODUCT DETAILS							
Manufacturer :	Artize	Туре:	Wall hung WC (water closet)				
Range	Le Blanc	Flush valves	Regular, Dual & I Flush advantages				
Colour:	olour: White		Ceramic - Vitreous China				
Outlet Vertical		BOM doc.NO.	ASW/03/2018/41				
	Internal diameter of inlet hole \$655 +2 -1 mm						

Technical Details: Internal diameter of inject note Ø 55 + 2 - 1

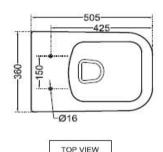
External diameter of outlet hole Ø 100 + 5 - 2 mm

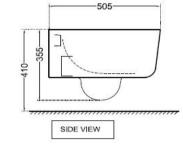
ARTICLE NAME: WALL HUNG WC

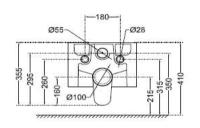




TECHNICAL DIMENSIONS







BACK VIEW
USP

LBS-WHT-45101

ALL DIMENSIONS ARE IN MM. (TOLERANCE ± 5 MM)

PRODUCT DIMENSIONS					
Length (mm)	Width (mm)	Height (mm)	Net weight (kg)		
360	505	355	20.9		

Open Rim WC with Blind Installation

	505	355	20.9	Open
			ACCESSO	RIES PROVIDED
UF soft close seat cover				

Fixing Kit		LES-WHT-1206	
	ACCESSORII	ES RECOMMENDED	

Rag bolt	ZPS-SNS-RB07
Concealed cistern model no	JCS-WHT-2400S,2400FS,2400WS





CARE AND CLEANING GUIDELINES

- * Vitreous china sanitary ware products are fragile in nature and need to be handled with care (to avoid personal injury) at all times during its storage, handling, installation and use thereafter.
- \bigstar The product is heavy and it is recommended that two persons hold it while it is being fixed.
- ★ Carefully inspect the new product for damage before installation.
- ★ Risk of product damage. Over tightening may cause breakage or chipping of vitreous china.
- \bigstar Risk of external leakage. Do not lift or rock the bowl after placement.
- ★ Always test your cleaning solution on an inconspicuous area on the product before applying it to the entire surface.
- ★ Do not allow cleaners to sit or soak on the product.
- ★ Use a soft, dampened sponge or cloth to clean. Never use abrasive material like a bristle brush or scouring pad.
- \bigstar Wipe surfaces clean and rinse completely with water immediately after applying cleaners.
- ★ Clean Chrome, stainless steel surfaces once a week. Do not use cleaners containing chloride on chrome, stainless steel. If used, rinse the surface immediately to prevent corrosion.
- \bigstar Wherever chrome plating is used on the products, use only warm water to clean and then dry with a soft cloth.

CERTIFICATION

Compliance: EN 997 :2012+A1:2015

Revision/Version

_	
L	C

22-Aug

Year

2019

PACKAGING DETAIL				LOADING PALLET DETAIL			
Length (mm)	Width (mm)	Height (mm)	Gross Weight(kg)	Length (mm)	Width (mm)	Height (mm)	No of pieces on pallet
460	530	450	26	1140	1140	2285	16
J.P.							
Prepared By		Controlled By		Verified By		Approved By	
Designer		Quality control		Product Manager		Sanitaryware He	ead
Date							

Plotter Updated on Month